

Surface Fixed Calypso Chimes Page 1 of 4



Instrument Components:



M6x20 Security Screw



M6 Saddle Strap



x2

M6 Square Nut



Beater Holder


Metric Conversion: 1510mm/59" 1.5m/59"



Installation Instructions

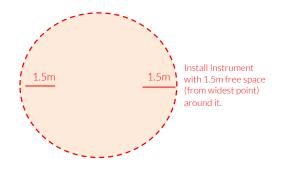


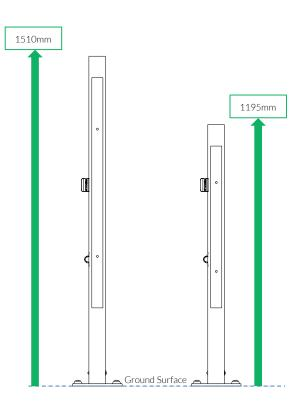




Weight of heaviest part 7.5kg

- 1. Instrument will arrive on site fully assembled. (1.1) (See Assembly Guide)
- 2. Attach Surface Fixing posts to legs (1.2) (See Surface Fix Post Installation Sheet)
- 3.Locate Plate in desired location and mark holes to fix to desired surface.
- 4. Fix to Surface using recommended ground anchors not supplied
- 5. Make sure all fixings are covered and secure using cover caps provided
- **6**. Attach the holder, beater and the saddle strap on side of the post. (1.3)















Assembly Guide PPCALQU





Surface Fixed Calypso Chimes Page 2 of 4



Instrument Components:

x4 M6x20 Security Screw

M6 Saddle Strap

....

2 x2

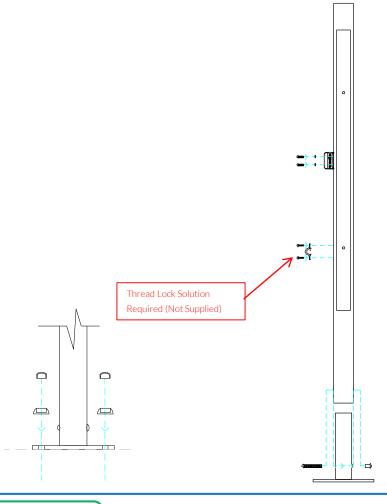
M6 Square Nut



Beater Holder

Thread Lock Solution
Required (Not Supplied)





COMPONENTS LIST:

2 Part Cover Cap X4

Saddle Strap X2

→ M6x20 Pin torx X4

M10x70 Pin torx X1

□ M10 Barrel Nut Pin torx X1

■ M6 Square Nut X2

Beater Holder X1



Surface Fix Components:







Surface Fixed Calypso Chimes Page 3 of 4



Instrument Components:

M6x20 Security Screw

M6 Saddle Strap

x2

M6 Square Nut

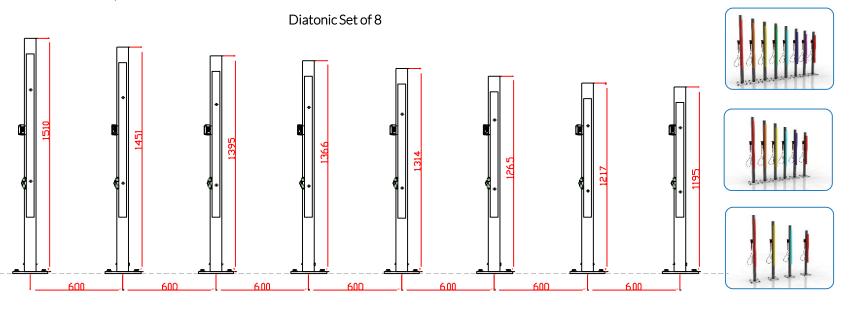
Beater Holder

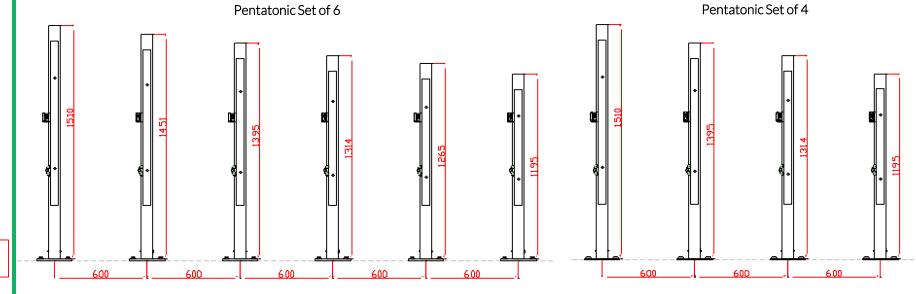
600mm min spacing

Thread Lock Solution Required (Not Supplied)



Assembly Guide PPCALQU















Surface Fixed Calypso Chimes Page 4 of 4



Components:



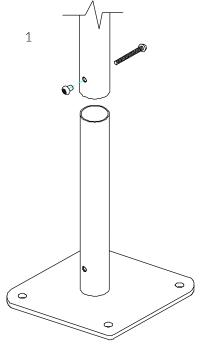
M10 Barrel Nut

A CONTRACTOR OF THE PARTY OF TH

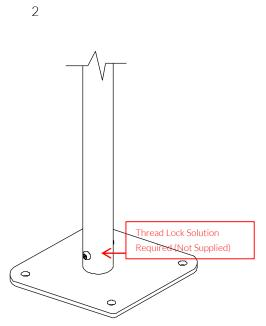
M10x70 Security Screw

Thread Lock Solution
Required (Not Supplied)

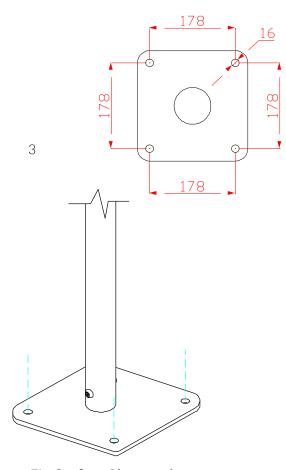
Surface Fix Post Installation



Locate the Surface fix Plate into the leg of the instrument.



Fix instrument to Surface fix plate using M10 bolt and Barrel Nut and use **thread locking solution** to prevent fixings working loose.



Fix Surface Plate to the ground surface **Ground Anchors Not provided**cover fixings with caps provided

